
Fifth Grade - Mathematics

Kentucky Core Academic Standards with Targets Student Friendly Targets Pacing Guide



College and Career Readiness Anchor Standards for Math

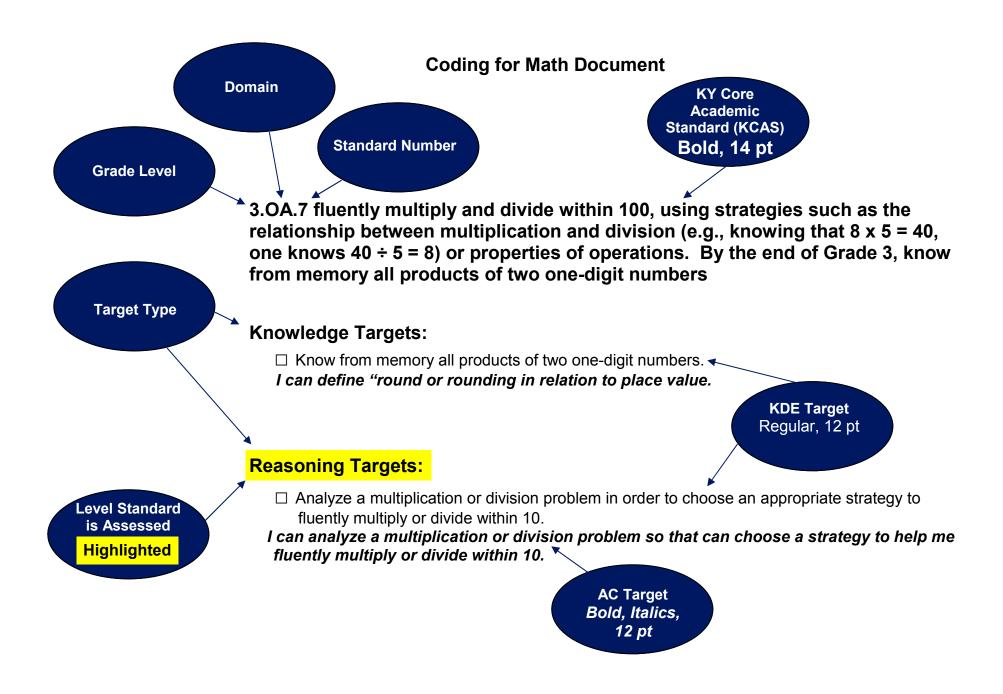
The K-5 standards on the following pages define what students should understand and be able to do by the end of each grade. They correspond to eight mathematical practices: 1) Make sense of problems and persevere in solving them, 2) Reason abstractly and quantitatively, 3) Construct viable arguments and critique the reasoning of others, 4) Model with mathematics, 5) Use appropriate tools strategically, 6) Attend to precision, 7) Look for and make use of structure, and 8) Look for express regularity in repeated reasoning.

Mathematics is divided into five domains: 1) Counting and Cardinality (CC), 2) Operations and Algebraic Thinking (OA), 3) Number and Operations in Base Ten (NBT), 4) Measurement and Data (MD), and 5) Geometry (G).

Development of Pacing Document

During the summer 2011, Anderson County teachers and administrators developed learning targets for each of the Kentucky Core Content Standards. In winter 2012, curriculum resource teachers verified the congruency of the standards and targets and recommended revisions. Teachers refined the work and began planning the development of common assessments to ensure students learn the intended curriculum. Anderson County Schools would like to thank each of our outstanding teachers and administrators who contributed to this important math curriculum project. Special thanks to Robin Arnzen, Stephanie Barnes, Traci Beasley, Julie Bowen, Tony Calvert, Linda Dadisman, Amanda Ellis, Leslie Fields, Amy Gritton, Lauren Hamel, Linda Hill, Sharon Jackman, Lesley Johnson, Steve Karsner, Chris Kidwell, Joel Maude, Melissa Montgomery, Matt Ogden, Kim Penn, Wayne Reese, Monica Rice, Chrystal Rowland, Kim Ruble, Jennifer Sallee, Amy Satterly, Krista Sawyer, Francine Sloan, Jeanna Slusher, Shayla Smith, T.J. Spivey, Rebecca Stevens, Emily Thacker, Lori Wells, Shannon Wells, Tim Wells, and Jamie White. Thanks also to Tony Calvert (EBW), Brian Edwards (ACHS), and Alex Hunter (ACMS) for providing comments to the work.

North Carolina State Board of Education created a most helpful document entitled "Common Core Instructional Support Tools - Unpacking Standards". The document answers the question "What do the standards mean that a student must know and be able to do?" The "unpacking" is included in our "What Does This Standard Mean?" section. The complete North Carolina document can be found at http://www.dpi.state.nc.us/docs/acre/standards/common-core-tools/unpacking/math/5th.pdf



Anderson County Elementary Pacing Guide

Math Grade 5

Number Base Ten				
Standard		Dates Taught		
5.NBT.1 Recognize that in a multi-digit number, a digit in one place represents 10 times as much as it represents in the place to its right and 1/10 of what it represents in the place to its left. Knowledge Targets Recognize that in a multi-digit number. I can recognize how a number grows (either bigger or smaller) in a base 10 system. A digit in one place represents 10 times as much as it represents in the place to its right and 1/10 of what it represents in the place to its left. I can understand a digit to the left is a 1/10 (tenth) smaller and the digit to the right is 10 times greater.	This standard calls for students to reason about the magnitude of numbers. Students should work with the idea that the tens place is ten times as much as the ones place, and the ones place is 1/10th the size of the tens place. In fourth grade, students examined the relationships of the digits in numbers for whole numbers only. This standard extends this understanding to the relationship of decimal fractions. Students use base ten blocks, pictures of base ten blocks, and interactive images of base ten blocks to manipulate and investigate the place value relationships. They use their understanding of unit fractions to compare decimal places and fractional language to describe those comparisons. Before considering the relationship of decimal fractions, students express their understanding that in multi-digit whole numbers, a digit in one place represents 10 times what it represents in the place to its right and 1/10 of what it represents in the place to its left. Example: The 2 in the number 542 is different from the value of the 2 in 324. The 2 in 542 represents 2 ones or 2, while the 2 in 324 represents 2 tens or 20. Since the 2 in 324 is one place to the left of the 2 in 542 represents 4 tens or 40 and the 4 in 324 represents 4 ones or 4. Since the 4 in 324 is one place to the right of the 4 in 542 the value of the 4 in the number 324 is 1/10th of its value in the number 542.	8/22-9/2		

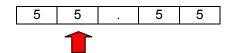
Example:

A student thinks, "I know that in the number 5555, the 5 in the tens place (5555) represents 50 and the 5 in the hundreds place (5555) represents 500. So a 5 in the hundreds place is ten times as much as a 5 in the tens place or a 5 in the tens place is 1/10 of the value of a 5 in the hundreds place.


Base on the base-10 number system digits to the left are times as great as digits to the right; likewise, digits to the right are 1/10th of digits to the left. For example, the 8 in 845 has a value of 800 which is ten times as much as the 8 in the number 782. In the same spirit, the 8 in 782 is 1/10th the value of the 8 in 845.

To extend this understanding of place value to their work with decimals, students use a model of one unit; they cut it into 10 equal pieces, shade in, or describe 1/10 of that model using fractional language ("This is 1 out of 10 equal parts. So it is 1/10". I can write this using 1/10 or 0.1"). They repeat the process by finding 1/10 of a 1/10 (e.g., dividing 1/10 into 10 equal parts to arrive at 1/100 or 0.01) and can explain their reasoning, "0.01 is 1/10 of 1/10 thus is 1/100 of the whole unit."

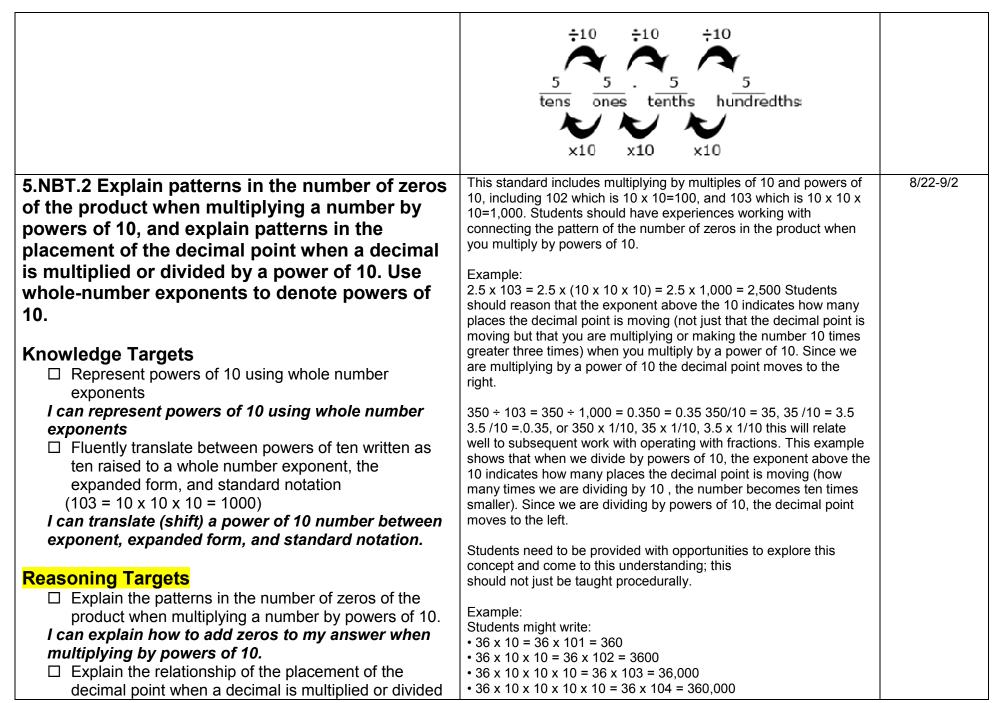
In the number 55.55, each digit is 5, but the value of the digits is different because of the placement.



The 5 that the arrow points to is 1/10 of the 5 to the left and 10 times the 5 to the right. The 5 in the ones place is 1/10 of 50 and 10 times five tenths.

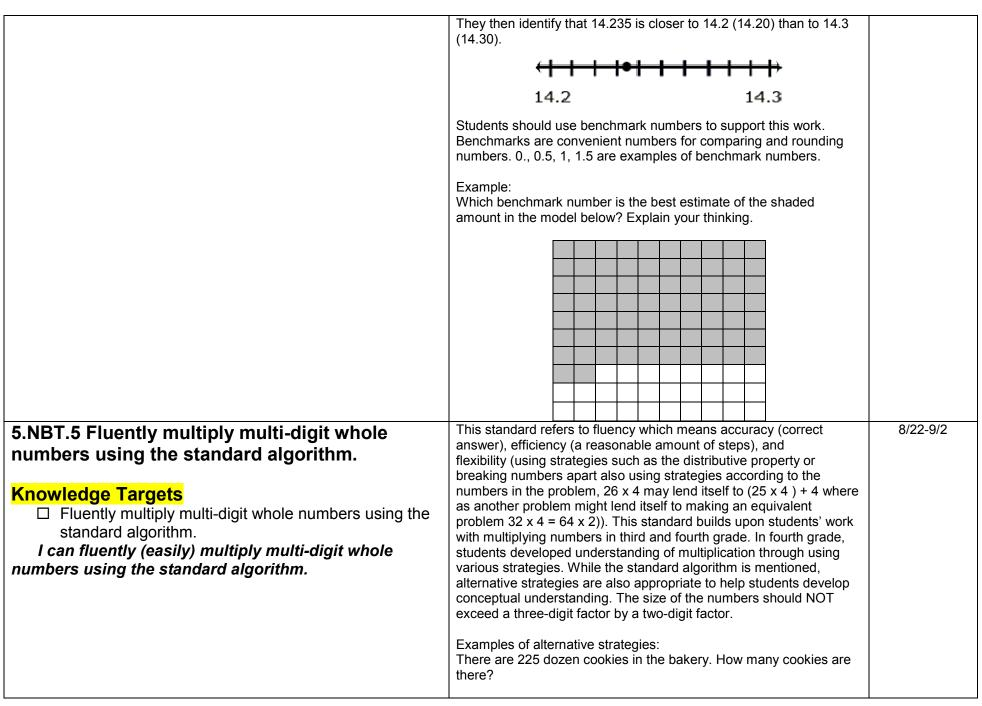


The 5 that the arrow points to is 1/10 of the 5 to the left and 10 times the 5 to the right. The 5 in the tenths place is 10 times five hundredths.



by a power of 10.	Students might think and/or say:	
I can explain how the decimal point moves when a decimal is multiplied or divided by a power of 10.	 I noticed that every time, I multiplied by 10 I added a zero to the end of the number. That makes sense because each digit's value became 10 times larger. To make a digit 10 times larger, I have to move it one place value to the left. When I multiplied 36 by 10, the 30 became 300. The 6 became 60 or the 36 became 360. So I had to add a zero at the end to have the 3 represent 3 one-hundreds (instead of 3 tens) and the 6 represents 6 tens (instead of 6 ones). Students should be able to use the same type of reasoning as above to explain why the following multiplication and division problem by powers of 10 make sense. 523 x 10³ = 523,000 The place value of 523 is increased by 3 places. 5.223 x 10² = 522.3 The place value of 5.223 is increased by 2 places. 52.3 ÷ 10¹ = 5.23 The place value of 52.3 is decreased by one place. 	
 5.NBT.3a Read, write, and compare decimals to thousandths: a. Read and write decimals to thousandths using base-ten numerals, number names, and expanded form, e.g., 347.392 = 3 × 100 + 4 × 10 + 7 × 1 + 3 × (1/10) + 9 × (1/100) + 2 × (1/1000). Knowledge Targets □ Read and write decimal to thousandths using base-ten numerals, number names, and expanded form I can read and write decimal to thousandths using base-ten numerals, number names, and expanded form. 	This standard references expanded form of decimals with fractions included. Students should build on their work from Fourth Grade, where they worked with both decimals and fractions interchangeably. Expanded form is included to build upon work in 5.NBT.2 and deepen students' understanding of place value. Students build on the understanding they developed in fourth grade to read, write, and compare decimals to thousandths. They connect their prior experiences with using decimal notation for fractions and addition of fractions with denominators of 10 and 100. They use concrete models and number lines to extend this understanding to decimals to the thousandths. Models may include base ten blocks, place value charts, grids, pictures, drawings, manipulatives, technology-based, etc. They read decimals using fractional language and write decimals in fractional form, as well as in expanded notation. This investigation leads them to understanding equivalence of decimals (0.8 = 0.80 = 0.800).	8/22-9/2

Comparing decimals builds on work from fourth grade. 8/22-9/2 5.NBT.3b Read, write, and compare decimals to thousandths: Example: b. Compare two decimals to thousandths Some equivalent forms of 0.72 are: 72/100 based on meanings of the digits in each 7/10 + 2/100place, using >, =, and < symbols to record the $7 \times (1/10) + 2 \times (1/100)$ results of comparisons. 0.70 + 0.0270/100 + 2/100 0.720 **Knowledge Targets** $7 \times (1/10) + 2 \times (1/100) + 0 \times (1/1000)$ \square Use >, =, and < symbols to record the results of 720/1000 Students need to understand the size of decimal numbers and relate comparisons between decimals them to common benchmarks such as 0, 0.5 (0.50 and 0.500), and I can use >, =, and < symbols to record the results of 1. Comparing tenths to tenths, hundredths to hundredths, and comparisons between decimals thousandths to thousandths is simplified if students use their understanding of fractions to compare decimals. **Reasoning Targets** Example: ☐ Compare two decimals to the thousandths based on Comparing 0.25 and 0.17, a student might think, "25 hundredths is the place value of each digit. more than 17 hundredths". They may also think that it is 8 I can compare two decimals to the thousandths hundredths more. They may write this comparison as 0.25 > 0.17and recognize that 0.17 < 0.25 is another way to express this based on the place value of each digit. comparison. Comparing 0.207 to 0.26, a student might think, "Both numbers have 2 tenths, so I need to compare the hundredths. The second number has 6 hundredths and the first number has no hundredths so the second number must be larger. Another student might think while writing fractions, "I know that 0.207 is 207 thousandths (and may write 207/1000). 0.26 is 26 hundredths (and may write 26/100) but I can also think of it as 260 thousandths (260/1000). So, 260 thousandths is more than 207 thousandths. This standard refers to rounding. Students should go beyond simply 8/22-9/2 5.NBT.4 Use place value understanding to round applying an algorithm or procedure for rounding. The expectation is decimals to any place. that students have a deep understanding of place value and number sense and can explain and reason about the answers they get when they round. Students should have numerous experiences using a **Knowledge Targets** number line to support their work with rounding. ☐ Use knowledge of base ten and place value to round decimals to any place. Example: I can use knowledge of base ten and place value to Round 14.235 to the nearest tenth. Students recognize that the possible answer must be in tenths thus, it is either 14.2 or 14.3. round decimals to any place.



225 x 12 I broke 1 into 10 a 225x10= 225 x 2 = 2,250 + 4 2,700	2 up 12 up 1nd 2. 12,250 1 450	5, so I or 5 x 5 x12= I then a and 30	2 d 25. d 25. 12 = 2,4 25 up had 5 > 12 x 5. 60. 60 added 2	100 into 5 x x 5 x12 x5= 300	and of half to	bled 225 cut 12 in o get 450 x nen led 450 n and cut 6 If to get	
Draw a ar 2, 5 x 10, 225 x 12		20 200	5 50	200 x 10, 2	2000 x 2, 2 2000 400 200 40 50 + 10 2700	0 x 10, 20 x	
2	400	40	10		2700		

9/5-10/7

5.NBT.6 Find whole-number quotients of whole numbers with up to four-digit dividends and two-digit divisors, using strategies based on place value, the properties of operations, and/or the relationship between multiplication and division. Illustrate and explain the calculation by using equations, rectangular arrays, and/or area models.

Knowledge Targets

☐ Find whole-number quotients of whole numbers with up to four-digit dividends and two-digit divisors.

I can find whole-number quotients (answer to division problem) of whole numbers with up to four-digit dividends (whole) and two-digit divisors (part).

Reasoning Targets

☐ Use strategies based on place value, the properties of operations, and/or the relationship between multiplication and division to solve division problems.

I can use strategies based on place value, the properties of operations, and/or the relationship between multiplication and division to solve division problems.

☐ Illustrate and explain division calculations by using equations, rectangular arrays, and/or area models.

I can illustrate (draw) and explain division calculations by using equations, rectangular arrays, and/or area models.

This standard references various strategies for division. Division problems can include remainders. Even though this standard leads more towards computation, the connection to story contexts is critical. Make sure students are exposed to problems where the divisor is the number of groups and where the divisor is the size of the groups. In fourth grade, students' experiences with division were limited to dividing by one-digit divisors. This standard extends students' prior experiences with strategies, illustrations, and explanations. When the two-digit divisor is a "familiar" number, a student might decompose the dividend using place value.

Example:

There are 1,716 students participating in Field Day. They are put into teams of 16 for the competition. How many teams get created? If you have left over students, what do you do with them?

Student 1	Stud	dent 2	
	1,716	1716	100
1,716 divided by 16	divided by	-1600	
There are 100 16's in 1,716.	16.	116	5
1,716 – 1,600 = 116	There are 100 16's in	-80	
I know there are at least 6	1,716.	36	2
16's. 116 - 96 = 20	Ten groups	-32	
I can take out at least 1 more	of 16 is 160. That's too	4	
16.	big. Half of		
20 - 16 = 4	that is 80,		
There were 107 teams with 4	which is 5		
students left over. If we put the	groups.		
extra students on different	I know that 2		
team, 4 teams will have 17	groups of 16's is 32.		
students.	I have 4		
	students left		
	over.		

Student 3

1,716 \div 16 = I want to get to 1,716 I know that 100 16's equals 1,600. I know that 5 16's equals 80. 1,600 + 80 = 1,680 Two more groups of 16's equals 32, which gets us to 1,712. I am 4 away from 1,716 So we had 100 + 6 + 1 = 107 teams. Those other 4 students can just hang out.

Student 4

How many 16's are in 1,716? We have an area of 1,716. I know that one side of my array is 16 units long. I used 16 as the height. I am trying to answer the question what is the width of my rectangle if the area is 1,716 and the height is 16. 100 + 7 = 107 R 4.

	100	7
16	100 x 16= 1600	7 x 16 = 212
	16 - 1,600 = 116	

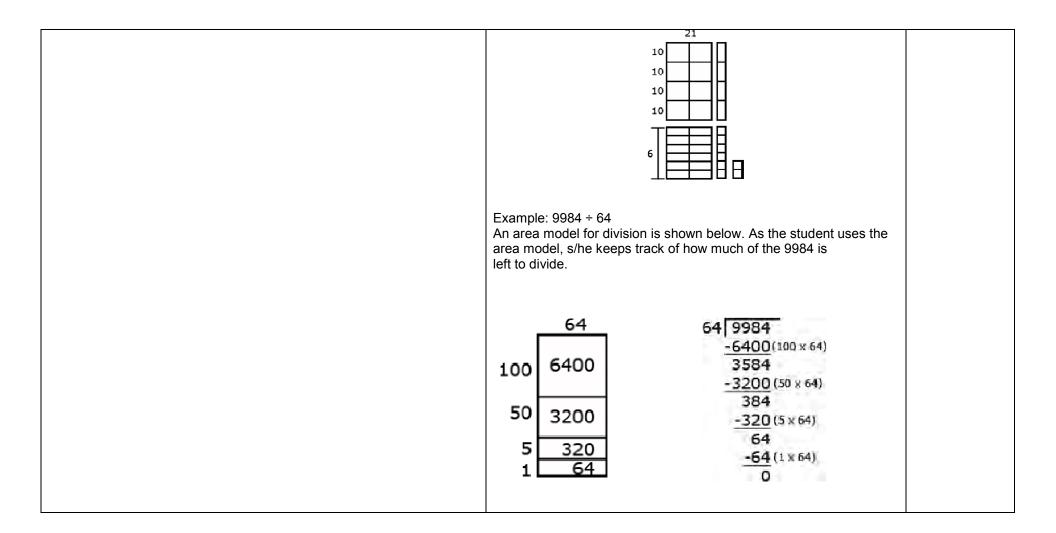
Using expanded notation 2682 \div 25 = (2000 + 600 + 80 + 2) \div 25 Using understanding of the relationship between 100 and 25, a student might think \sim

- I know that 100 divided by 25 is 4 so 200 divided by 25 is 8 and 2000 divided by 25 is 80.
- 600 divided by 25 has to be 24.
- Since 3 x 25 is 75, I know that 80 divided by 25 is 3 with a reminder of 5.(Note that a student might divide into 82 and not 80)
- I can't divide 2 by 25 so 2 plus the 5 leaves a remainder of 7.
- 80 + 24 + 3 = 107. So, the answer is 107 with a remainder of 7.

Using an equation that relates division to multiplication, $25 \times n = 2682$, a student might estimate the answer to be slightly larger than 100 because s/he recognizes that $25 \times 100 = 2500$.

Example: 968 ÷ 21

Using base ten models, a student can represent 962 and use the models to make an array with one dimension of 21. The student continues to make the array until no more groups of 21 can be made. Remainders are not part of the array.



10/17-11/4

5.NBT.7 Add, subtract, multiply, and divide decimals to hundredths, using concrete models or drawings and strategies based on place value, properties of operations, and/or the relationship between addition and subtraction; relate the strategy to a written method and explain the reasoning used.

Knowledge Targets

☐ Add, subtract, multiply, and divide decimals to hundredths using concrete models or drawings and strategies based on place value, properties of operations, and/or the relationship between addition and subtraction.

I can add, subtract, multiply, and divide decimals to hundredths using concrete models or drawings. I can add, subtract, multiply, and divide decimals using strategies based on place value, properties of operations, and/or the relationship between addition and subtraction.

Reasoning Targets

☐ Relate the strategy to a written method and explain the reasoning used to solve decimal operation calculations.

I can relate the strategy to a written method and explain the reasoning used to solve decimal operation calculations.

This standard builds on the work from fourth grade where students are introduced to decimals and compare them. In fifth grade, students begin adding, subtracting, multiplying and dividing decimals. This work should focus on concrete models and pictorial representations, rather than relying solely on the algorithm. The use of symbolic notations involves having students record the answers to computations (2.25 x 3= 6.75), but this work should not be done without models or pictures.

This standard includes students' reasoning and explanations of how they use models, pictures, and strategies.

This standard requires students to extend the models and strategies they developed for whole numbers in grades 1-4 to decimal values. Before students are asked to give exact answers, they should estimate answers based on their understanding of operations and the value of the numbers.

Examples:

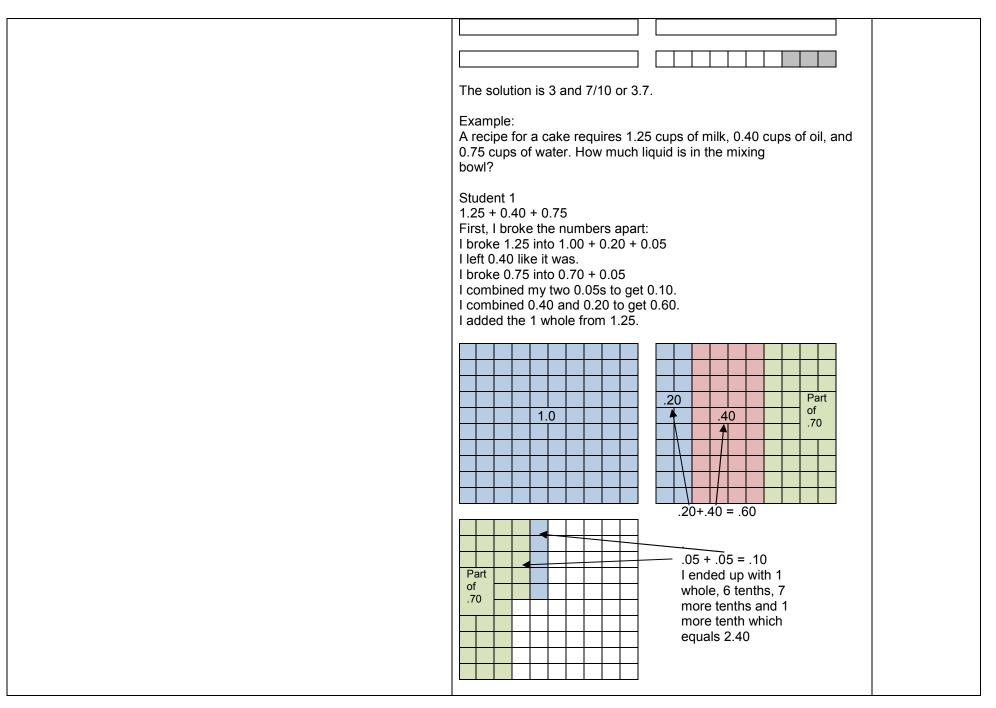
- \bullet 3.6 + 1.7
- A student might estimate the sum to be larger than 5 because 3.6 is more than 3.1/2 and 1.7 is more than 1.1/2.
- 5.4 0.8
- A student might estimate the answer to be a little more than 4.4 because a number less than 1 is being subtracted.
- 6 x 2.4

A student might estimate an answer between 12 and 18 since 6×2 is 12 and 6×3 is 18. Another student might give an estimate of a little less than 15 because s/he figures the answer to be very close, but smaller than 6×2 . and think of 2 groups of 6 as 12 (2 groups of 6) + 3 (. of a group of 6).

Students should be able to express that when they add decimals they add tenths to tenths and hundredths to hundredths. So, when they are adding in a vertical format (numbers beneath each other), it is important that they write numbers with the same place value beneath each other. This understanding can be reinforced by connecting addition of decimals to their understanding of addition of fractions. Adding fractions with denominators of 10 and 100 is a standard in fourth grade.

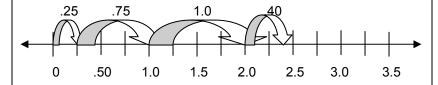
Example: 4 - 0.3

3 tenths subtracted from 4 wholes. The wholes must be divided into tenths.



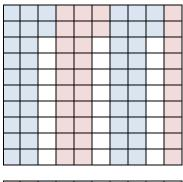


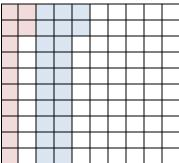
I saw that the 0.25 in 1.25 and the 0.75 for water would combine to equal 1 whole. I then added the 2 wholes and the 0.40 to get 2.40.



Example of Multiplication

A gumball costs \$0.22. How much do 5 gumballs cost? Estimate the total, and then calculate. Was your estimate close?





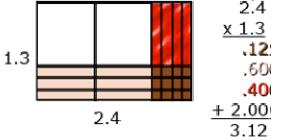
I estimate that the total cost will be a little more than a dollar. I know that 5 20's equal 100 and we have 5 22's. I have 10 whole columns shaded and 10 individual boxes shaded. The 10 columns equal 1 whole. The 10 individual boxes equal 10 hundredths or 1 tenth. My answer is \$1.10. My estimate was a little more than a dollar, and my answer was \$1.10. I was really close.

Example of Division: A relay race lasts 4.65 miles. The relay team has 3 runners. If each runner goes the same distance, how far does each team member run? Make an estimate, find your actual answer, and then compare Runner 1 Runner 2 Runner 3 Runner 1 Runner 3 Runner 2 My estimate is that each runner runs between 1 and 2 miles. If each runner went 2 miles, that would be a total of 6 miles which is too high. If each runner ran 1 mile, that would be 3 miles, which is too low. I used the 5 grids above to represent the 4.65 miles. I am going to use all of the first 4 grids and 65 of the squares in the 5th grid. I

have to divide the 4 whole grids and the 65 squares into 3 equal groups. I labeled each of the first 3 grids for each runner, so I know that each team member ran at least 1 mile. I then have 1 whole grid and 65 squares to divide up. Each column represents one-tenth. If I give 5 columns to each runner, that means that each runner has run 1 whole mile and 5 tenths of a mile. Now, I have 15 squares left to divide up. Each runner gets 5 of those squares. So each runner ran 1 mile, 5 tenths and 5 hundredths of a mile. I can write that as 1.55 miles. My answer is 1.55 and my estimate was between 1 and 2 miles. I was pretty close.

Additional multiplication and division examples:

An area model can be useful for illustrating products.



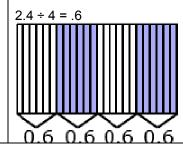
Students should be able to describe the partial products displayed by the area model. For example, "3/10 times 4/10 is 12/100.

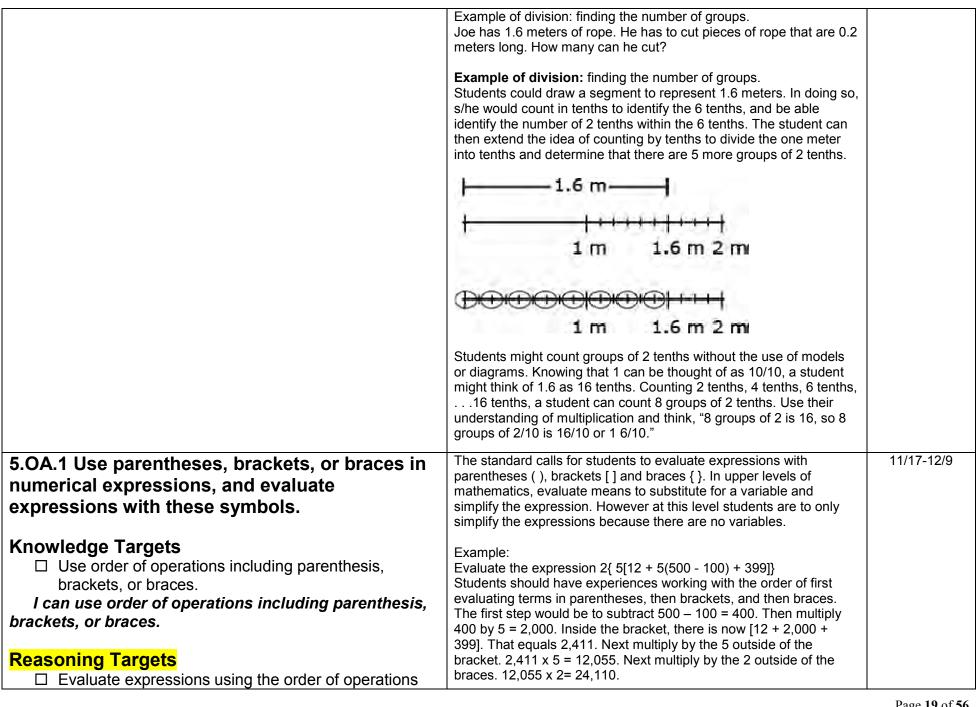
3/10 times 2 is 6/10 or 60/100.

1 group of 4/10 is 4/10 or 40/100.

1 group of 2 is 2."

Example of division: finding the number in each group or share. Students should be encouraged to apply a fair sharing model separating decimal values into equal parts such as





(including using parenthesis, brackets, or braces.)

I can evaluate expressions using the order of operations (including using parenthesis, brackets, or braces.)

Mathematically, there cannot be brackets or braces in a problem that does not have parentheses. Likewise, there cannot be braces in a problem that does not have both parentheses and brackets.

This standard builds on the expectations of third grade where students are expected to start learning the conventional order. Students need experiences with multiple expressions that use grouping symbols throughout the year to develop understanding of when and how to use parentheses, brackets, and braces. First, students use these symbols with whole numbers. Then the symbols can be used as students add, subtract, multiply and divide decimals and fractions.

Example:

•	(26 + 18) 4	Solution: 11
•	$\{[2 \times (3+5)] - 9\} + [5 \times (23-18)]$	Solution: 32
•	12 – (0.4 x 2)	Solution: 11.2
•	$(2 + 3) \times (1.5 - 0.5)$	Solution: 5
•	6 - (1/2 + 1/3)	Solution 5 1/6
•	{ 80 ÷ [2 x (3 1/2 + 1 1/2)] }+ 100	Solution: 108

To further develop students' understanding of grouping symbols and facility with operations, students place grouping symbols in equations to make the equations true or they compare expressions that are grouped differently.

Example:

- $15 7 2 = 10 \rightarrow 15 (7 2) = 10$
- $3 \times 125 \div 25 + 7 = 22 \rightarrow [3 \times (125 \div 25)] + 7 = 22$
- 24 ÷ 12 ÷ 6 ÷ 2 = 2 x 9 + 3 ÷ $1/2 \rightarrow 24 \div [(12 \div 6) \div 2] = (2 x 9) + (3 \div 1/2)$
- Compare 3 x 2 + 5 and 3 x (2 + 5)
- Compare 15 6 + 7 and 15 (6 + 7)

5.OA.2 Write simple expressions that record calculations with numbers, and interpret numerical expressions without evaluating them. For example, express the calculation "add 8 and 7, then multiply by 2" as 2 x (8+7). Recognize that 3 x (18932 + 921) is three times as large as

This standard refers to expressions. Expressions are a series of numbers and symbols $(+, -, x, \div)$ without an equals sign. Equations result when two expressions are set equal to each other (2 + 3 = 4 + 1).

Example:

4(5 + 3) is an expression.

When we compute 4(5 + 3) we are evaluating the expression. The expression equals 32. 4(5 + 3) = 32 is an equation.

11/17-12/9

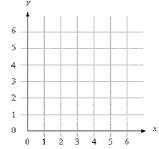
This standard calls for students to verbally describe the relationship 18932 + 921, without having to calculate the between expressions without actually calculating them. This indicated sum of product. standard calls for students to apply their reasoning of the four operations as well as place value while describing the relationship **Knowledge Targets** between numbers. The standard does not include the use of variables, only numbers and signs for operations. ☐ Write numerical expressions for given numbers with operation words. Example: I can write numerical expressions for given numbers Write an expression for the steps "double five and then add 26." with operations words. That means words to Student $(2 \times 5) + 26$ numbers. ☐ Write operation words to describe a given numerical Describe how the expression $5(10 \times 10)$ relates to 10×10 . expression. I can write operation words to describe a given Student numerical expression. That means numbers to The expression 5 (10 x 10) is 5 times larger than the expression 10 x 10 since I know that I that 5 (10 x 10) means that I have 5 groups of words. (10×10) . **Reasoning Targets** ☐ Interpret numerical expressions without evaluating I can interpret numerical expressions without evaluating them. **5.G.1** and **5.G.2** These standards deal with only the first quadrant 12/12-1/6 5.G.1 Use a pair of perpendicular number lines, (positive numbers) in the coordinate plane. called axes, to define a coordinate system, with the intersection of the lines (the origin) arranged Example: to coincide with the 0 on each line and a given Connect these points in point in the plane located by using an ordered Coordinate Grid order on the coordinate grid to the right: pair of numbers, called its coordinates. (2, 2) (2, 4) (2, 6) (2, 8)Understand that the first number indicates how (4, 5) (6, 8) (6, 6) (6, 4)

far to travel from the origin in the direction of one axis, and the second number indicates how far to travel in the direction of the second axis, with the convention that the names of the two axes and the coordinates correspond (e.g., x-

axis and x-coordinate, y-axis and y-coordinate).

and (6, 2).

What letter is formed on the grid? Solution: "M" is formed.



Example: **Knowledge Targets** Plot these points on a coordinate grid. ☐ Define the coordinate system Point A: (2,6) I can define the coordinate system. Point B: (4,6) Point C: (6,3) ☐ Identify the x- and y-axis Point D: (2,3) I can identify the x- and y-axis. Connect the points in order. Make sure to connect Point D back to ☐ Locate the origin on the coordinate system Point A. I can locate the origin on the coordinate system. 1. What geometric figure is formed? What attributes did you use ☐ Identify coordinates of a point on a coordinate system to identify it? 2. What line segments in this figure are parallel? I can identify coordinates of a point on a coordinate 3. What line segments in this figure are perpendicular? system. ☐ Recognize and describe the connection between the Solutions: trapezoid, line segments AB and DC are parallel, ordered pair and the x- and y-axis (from the origin) segments AD and DC are perpendicular I can recognize and describe the connection between Example: the ordered pair and the x- and y-axis (from the Emanuel draws a line segment from (1, 3) to (8, 10). He then draws origin). a line segment from (0, 2) to (7, 9). If he wants to draw another line segment that is parallel to those two segments what points will he use? **5.G.2** references real-world and mathematical problems, including 12/12-1/6 5.G.2 Represent real world and mathematical the traveling from one point to another and identifying the problems by graphing points in the first coordinates of missing points in geometric figures, such as squares. quadrant of the coordinate plane, and interpret rectangles, and parallelograms. coordinate values of points in the context of the Example: situation. Using the coordinate grid. which ordered pair represents the location of Library **Knowledge Targets** the School? ☐ Graph points in the first quadrant Explain a possible path I can graph points in the first quadrant. from the school to the School library. **Reasoning Targets** Park ☐ Represent real world and mathematical problems by graphing points in the first quadrant I can represent real world and mathematical problems by graphing points in the first quadrant. Example: Sara has saved \$20. She earns \$8 for each hour she works. ☐ Interpret coordinate values of points in real world

If Sara saves all of her money, how much will she have after working 3 context and mathematical problems hours? 5 hours? 10 hours? I can interpret coordinate values of points in real Create a graph that shows the relationship between the hours Sara worked world context and mathematical problems. and the amount of money she has saved. What other information do you know from analyzing the graph? Earnings and Hours Worked Earnings (in dollars) 6 8 10 12 Hours Worked Use the graph below to determine how much money Jack makes after working exactly 9 hours. Example: Using the coordinate grid, which ordered pair represents the location of the School? Explain a possible path from the school to the library. This standard calls for students to reason about the attributes 12/12-1/6 5.G.3 Understand that attributes belonging to a (properties) of shapes. Student should have experiences category of two-dimensional figures also belong discussing the property of shapes and reasoning. to all subcategories of that category. For Example: example, all rectangles have four right angles Examine whether all quadrilaterals have right angles. Give examples and squares are rectangles, so all squares have and non-examples. four right angles. Example: If the opposite sides on a parallelogram are parallel and congruent, **Knowledge Targets** then rectangles are parallelograms A sample of guestions that might be posed to students include: A parallelogram has 4 sides with both ☐ Recognize that some two-dimensional shapes can be sets of opposite sides parallel. What types of quadrilaterals are classified into more than one category based on their parallelograms? Regular polygons have all of their sides and angles attributes. congruent. Name or draw some regular polygons. All rectangles I can recognize that some two-dimensional shapes have 4 right angles. Squares have 4 right angles so they are also can be classified into more than one category based rectangles. True or False? A trapezoid has 2 sides parallel so it must on their attributes. be a parallelogram. True or False? http://illuminations.nctm.org/ActivityDetail.aspx?ID=70 ☐ Recognize if a two-dimensional shape is classified into a category, that it belongs to all subcategories of

that category. I can recognize if a two-dimensional shape (triangle and rectangle) is classified into a category, that it belongs to all subcategories of that category.			
5.G.4 Classify two-dimensional figures in a hierarchy based on properties.	This standard builds on what was Figures from previous grades: pol square, triangle, quadrilateral, per half/quarter circle, circle	12/12-1/6	
Knowledge Targets☐ Recognize the hierarchy of two-dimensional shapes based on their attributes.	Example: Create a Hierarchy Diagram using	g the following terms:	
I can recognize the hierarchy of two-dimensional shapes based on their attributes.	- polygons – a closed plane figure formed from line segments that meet only at	Possible Solution: polygons	
Reasoning Targets ☐ Analyze properties of two-dimensional figures in order to place into a hierarchy.	their endpoints. - quadrilaterals - a foursided polygon.	▼ quadrilaterals	
 I can analyze properties of two-dimensional figures in order to place into a hierarchy. □ Classify two-dimensional figures into categories and/or sub-categories based on their attributes. 	- rectangles - a quadrilateral with two pairs of congruent parallel sides and four right angles.		
I can classify (name) two-dimensional figures into categories and/or sub-categories based on their attributes.	- rhombi – a parallelogram with all four sides equal in length.	rectangles rhombi	
	-square – a parallelogram with four congruent sides and four right angles.	squares	

- quadrilateral - a four-sided Possible Student Solution: polygon. quadrilateral - parallelogram - a quadrilateral with two pairs parallelogram of parallel and congruent sides. rectangle - rectangle - a quadrilateral rhombus with two pairs of congruent, parallel sides and four right square angles. - rhombus - a parallelogram with all four sides equal in length. - square - a parallelogram with four congruent sides and four right angles. 5.NF.3 Interpret a fraction as division of the This standard calls for students to extend their work of partitioning a number line from third and fourth grade. Students need ample numerator by the denominator $(a/b = a \div b)$. experiences to explore the concept that a fraction is a way to Solve word problems involving division of represent the division of two quantities. whole numbers leading to answers in the form Students are expected to demonstrate their understanding using of fractions or mixed numbers, e.g., by using concrete materials, drawing models, and explaining their thinking when working with fractions in multiple contexts. They read 3/5 as visual fraction models or equations to represent "three fifths" and after many experiences with sharing problems. the problem. For example, interpret 3/4 as the learn that 3/5 can also be interpreted as "3 divided by 5." result of dividing 3 by 4, noting that 3/4 Examples: multiplied by 4 equals 3, and that when 3 wholes Ten team members are sharing 3 boxes of cookies. How much of a are shared equally among 4 people each person box will each student get? When working this problem a student should recognize that the 3 boxes are being divided into 10 groups, has a share of size 3/4. If 9 people want to share so s/he is seeing the solution to the following equation, $10 \times n = 3$ a 50-pound sack of rice equally by weight, how (10 groups of some amount is 3 boxes) which can also be written as many pounds of rice should each person get? $n = 3 \div 10$. Using models or diagram, they divide each box into 10 groups, resulting in each team member getting 3/10 of a box. Between what two whole numbers does your answer lie? Two afterschool clubs are having pizza parties. For the Math Club, the teacher will order 3 pizzas for every 5 students. For the student

Knowledge Targets

☐ Interpret a fraction as division of the numerator by the denominator $(a/b = a \div b)$.

I can interpret a fraction as division of the numerator by the denominator $(a/b = a \div b)$.

How much pizza would you get at each party? If you want to have the most pizza, which party should you attend?

The six fifth grade classrooms have a total of 27 boxes of pencils.

council, the teacher will order 5 pizzas for every 8 students. Since

you are in both groups, you need to decide which party to attend.

Page **25** of **56** Revised 2/28/2012

1/9-2/10

Reasoning Targets

☐ Solve word problems involving division of whole numbers leading to answers in the form of fractions or mixed numbers. (e.g. using visual fraction models or equations to represent the problem.)

I can solve division word problems resolving in answers in the form of fractions or mixed numbers. (e.g. using visual fraction models or equations to represent the problem.)

☐ Interpret the remainder as a fractional part of the problem.

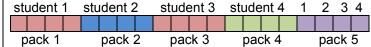
I can interpret the remainder as a fractional part of the problem.

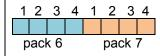
How many boxes will each classroom receive?

Students may recognize this as a whole number division problem but should also express this equal sharing problem as 27/6. They explain that each classroom gets 27/6 boxes of pencils and can further determine that each classroom get 4 3/6 or 4 1/2 boxes of pencils.

Example:

Your teacher gives 7 packs of paper to your group of 4 students. If you share the paper equally, how much paper does each student get?





Each student receives 1 whole pack of paper and $\frac{1}{4}$ each of the 3 packs of paper.

5.NF.1 Add and subtract fractions with unlike denominators (including mixed numbers) by replacing given fractions in such a way as to produce an equivalent sum or difference of fractions with like denominators. For example, 2/3 + 5/4 = 8/12 + 15/12 = 23/12. (In general, a/b + c/d = (ad + bc)/bd)

Knowledge Targets

☐ Generate equivalent fractions to find the like denominator.

I can generate equivalent (same) fractions to find the like denominator.

Reasoning Targets

☐ Solve addition and subtraction problems involving fractions (including mixed numbers) with like and unlike denominators using an equivalent fraction strategy.

I can solve addition and subtraction problems involving fractions (including mixed numbers) with like and unlike denominators using an equivalent fraction strategy. 5.NF.1 builds on the work in fourth grade where students add fractions with like denominators. In fifth grade, the example provided in the standard has students find a common denominator by finding the product of both denominators. For 1/3 + 1/6, a common denominator is 18, which is the product of 3 and 6. This process should be introduced using visual fraction models (area models, number lines, etc.) to build understanding before moving into the standard algorithm.

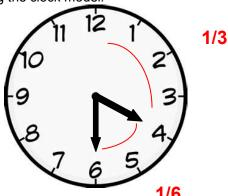
Students should apply their understanding of equivalent fractions and their ability to rewrite fractions in an equivalent form to find common denominators. They should know that multiplying the denominators will always give a common denominator but may not result in the smallest denominator. Examples:

2/5 + 7/8 = 16/40 + 35/40 = 51/40

 $3\frac{1}{4} - \frac{1}{6} = 3\frac{3}{12} - \frac{2}{12} = \frac{3}{1/12}$

Example:

Present students with the problem 1/3 + 1/6. Encourage students to use the clock face as a model for solving the problem. Have students share their approaches with the class and demonstrate their thinking using the clock model.



5.NF.2 Solve word problems involving addition and subtraction of fractions referring to the same whole, including cases of unlike

This standard refers to number sense, which means students' understanding of fractions as numbers that lie between whole numbers on a number line. Number sense in fractions also includes moving between decimals and fractions to find equivalents, also being able to use reasoning such as 7/8 is greater than . because

1/9-2/10

1/9-2/10

denominators, e.g. by using visual fraction models or equations to represent the problem. Use benchmark fractions and number sense of fractions to estimate mentally and assess the reasonableness of answers. For example, recognize an incorrect result 2/5 + 1/2 = 3/7, by observing that 3/7<1/2.

Knowledge Targets

☐ Generate equivalent fractions to find like denominators.

I can generate equivalent fractions to find like denominators.

Reasoning Targets

☐ Solve word problems involving addition and subtraction of fractions with unlike denominators referring to the same whole (e.g. by using visual fraction models or equations to represent the problem).

I can solve word problems involving addition and subtraction of fractions with unlike denominators referring to the same whole (e.g. by using visual fraction models or equations to represent the problem).

☐ Evaluate the reasonableness of an answer, using fractional number sense, by comparing it to a benchmark fraction.

I can evaluate the reasonableness of an answer, using fractional number sense, by comparing it to a benchmark fraction.

7/8 is missing only 1/8 and . is missing . so 7/8 is closer to a whole Also, students should use benchmark fractions to estimate and examine the reasonableness of their answers. Example here such as 5/8 is greater than 6/10 because 5/8 is 1/8 larger than .(4/8) and 6/10 is only 1/10 larger than .(5/10)

Example:

Your teacher gave you 1/7 of the bag of candy. She also gave your friend 1/3 of the bag of candy. If you and your friend combined your candy, what fraction of the bag would you have? Estimate your answer and then calculate. How reasonable was your estimate?

Student 1

1/7 is really close to 0. 1/3 is larger than 1/7, but still less than 1/2. If we put them together we might get close to 1/2.

1/7 + 1/3 = 3/21 + 7/21 = 10/21. The fraction does not simplify. I know that 10 is half of 20, so 10/21 is a little less than $\frac{1}{2}$.

Another example: 1/7 is close to 1/6 but less than 1/6, and 1/3 is equivalent to 2/6, so I have a little less than 3/6 or ½.

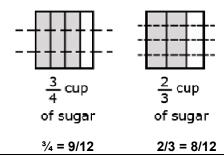
Example:

Jerry was making two different types of cookies. One recipe needed 3/4 cup of sugar and the other needed 2/3 cup of sugar. How much sugar did he need to make both recipes?

Mental estimation:

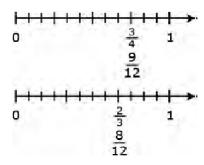
A student may say that Jerry needs more than 1 cup of sugar but less than 2 cups. An explanation may compare both fractions to . and state that both are larger than . so the total must be more than 1. In addition, both fractions are slightly less than 1 so the sum cannot be more than 2.

Area model:

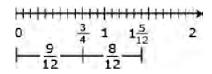


 $\frac{3}{4} + \frac{2}{3} = \frac{17}{12} = \frac{12}{12} + \frac{5}{12} = \frac{15}{12}$

Linear model:



Solution:

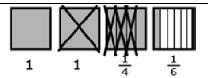


Example: Using a bar diagram

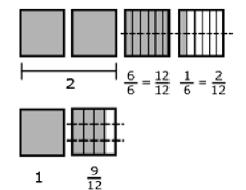
- Sonia had 2 1/3 candy bars. She promised her brother that she would give him 1/2 of a candy bar. How much will she have left after she gives her brother the amount she promised?
- If Mary ran 3 miles every week for 4 weeks, she would reach her goal for the month. The first day of the first week she ran 1 3/4 miles. How many miles does she still need to run the first week?
 - o Using addition to find the answer: 1 3/4 + n = 3 o A student might add 1 1/4 to 1 3/4 to get to 3 miles. Then he or she would add 1/6 more. Thus 1 1/4 miles + 1/6 of a mile is what Mary needs to run during that week.

Example: Using an area model to subtract

This model shows 1 3/4 subtracted from 3 1/6 leaving 1 + 1/4 = 1/6 which a student can then change to 1 + 3/12 + 2/12 = 15/12. 3 1/6 can be expressed with a denominator of 12. Once this is done a student can complete the problem, 2 + 1/12 = 15/12.



This diagram models a way to show how 3 1/6 and 1 . can be expressed with a denominator of 12. Once this is accomplished, a student can complete the problem, $2 \cdot 14/12 - 1 \cdot 9/12 = 1 \cdot 5/12$.



Estimation skills include identifying when estimation is appropriate, determining the level of accuracy needed, selecting the appropriate method of estimation, and verifying solutions or determining the reasonableness of situations using various estimation strategies. Estimation strategies for calculations with fractions extend from students' work with whole number operations and can be supported through the use of physical models.

Example:

Elli drank 3/5 quart of milk and Javier drank 1/10 of a quart less than Ellie. How much milk did they drink all together?

Solution:

3/5 - 1/10 = 6/10 - 1/10 = 5/10 This is how much milk Javier drank.

3/5 + 5/10 = 6/10 + 5/10 = 11/10. Together they drank 1 1/0 quarts of milk.

This solution is reasonable because Ellie drank more than 1/2 quart and Javier drank ½ quart so together they drank slightly more than

	one quart.	
5.NF.4 Apply and extend previous understandings of multiplication to multiply a fraction or whole number by a fraction. a. Interpret the product (a/b) x q as a parts of a partition of q into b equal parts;	Students need to develop a fundamental understanding that the multiplication of a fraction by a whole number could be represented as repeated addition of a unit fraction (e.g., 2 x (1/4) = 1/4 + 1/4. This standard extends student's work of multiplication from earlier grades. In fourth grade, students worked with recognizing that a fraction such as 3/5 actually could be represented as 3 pieces that	2/13-3/2
equivalently, as a result of a sequence of operations a x q /	are each one-fifth (3 x (1/5)). This standard references both the multiplication of a fraction by a whole number and the multiplication of two fractions. Visual fraction models (area models, tape diagrams, number lines) should be used and created by students during their	
 Knowledge Targets ☐ Multiply fractions by whole numbers. I can multiply fractions by whole numbers. ☐ Multiply fractions by fractions. I can multiply fractions by fractions. 	work with this standard. As they multiply fractions such as 3/5 x 6, they can think of the operation in more than one way. • 3 x (6 ÷ 5) or (3 x 6/5) • (3 x 6) ÷ 5 or 18 ÷ 5 (18/5)	
Reasoning Targets ☐ Interpret the product of a fraction times a whole number as total number of parts of the whole(for example ³ / ₄ x 3 = ³ / ₄ + ³ / ₄ = 9/4). I can find the product (answer) of a fraction	Students create a story problem for 3/5 x 6 such as, Isabel had 6 feet of wrapping paper. She used 3/5 of the paper to wrap some presents. How much does she have left? Every day Tim ran 3/5 of mile. How far did he run after 6 days? (Interpreting this as 6 x 3/5)	
 multiplied by a whole number (pattern). □ Determine the sequence of operations that result in the total number of parts of the whole(for example ³/₄ x 3 = (3 x 3)/4 = 9/4). 	Example: Three-fourths of the class is boys. Two-thirds of the boys are wearing tennis shoes. What fraction of the class are boys with tennis shoes?	
I can determine the sequence of operations that result in the total number of parts of the whole (for example ¾ x 3 = (3 x 3)/4 = 9/4). ☐ Interpret the product of a fraction times a fraction as	This question is asking what 2/3 of 3/4 is, or what is 2/3 x 3/4. What is 2/3 x 3/4 in this case you have 2/3 groups of size 3/4. (a way to think about it in terms of the language for whole numbers is 4 x 5 you have 4 groups of size 5. The array model is very transferable from whole number work and then to binomials.	
the total number of parts of the whole. I can interpret the product of a fraction times a fraction as the total number of parts of the whole.	I drew a rectangle to represent the whole class. The four columns represent the fourths of a class. I shaded 3 columns to represent the fraction that are boys. I then split the rectangle with horizontal lines into thirds. The dark area represents the fraction of the boys in	

the class wearing tennis shoes, which is 6 out of 12. That is 6/12, which equals 1/2.
1/4 1/4 1/4 1/4 1/3 1/3 1/3 1/3
Student 2
Fraction circle could be used to model student thinking. First I shade the fraction circle to show the ¾ and then overlay with 2/3 of that.
The state of the s
Student 3
0 1/4 1/2 3/4 1 1 1/4 1 ½

5.NF.4 Apply and extend previous understandings of multiplication to multiply a fraction or whole number by a fraction.

b. For example, use a visual fraction model to show $(2/3) \times 4 = 8/3$, and create a story context for this equation. Do the same with $(2/3) \times (4/5) = 8/15$. (In general, $(a/b) \times (c/d) = ac/bd$.)

Knowledge Targets

☐ Multiply fractions by whole numbers.

I can multiply fractions by whole numbers.

☐ Multiply fractions by fractions.

I can multiply fractions by fractions.

Reasoning Targets

Interpret the product of a fraction times a whole number as total number of parts of the whole(for example $\frac{3}{4} \times 3 = \frac{3}{4} + \frac{3}{4} + \frac{3}{4} = \frac{9}{4}$).

I can find the product (answer) of a fraction multiplied by a whole number (pattern).

Determine the sequence of operations that result in the total number of parts of the whole(for example $\frac{3}{4}$ x 3 = (3 x 3)/4 = 9/4).

I can determine the sequence of operations that result in the total number of parts of the whole (for example $\frac{3}{4} \times 3 = (3 \times 3)/4 = 9/4$).

☐ Interpret the product of a fraction times a fraction as the total number of parts of the whole.

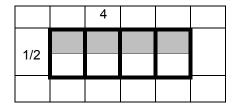
I can interpret the product of a fraction times a fraction as the total number of parts of the whole.

This standard extends students' work with area. In third grade students determine the area of rectangles and composite rectangles. In fourth grade students continue this work. The fifth grade standard calls students to continue the process of covering (with tiles). Grids (see picture) below can be used to support this work.

Example:

The home builder needs to cover a small storage room floor with carpet. The storage room is 4 meters long and half of a meter wide. How much carpet do you need to cover the floor of the storage room? Use a grid to show your work and explain your answer.

In the grid below I shaded the top half of 4 boxes. When I added them together, I added 1/2 four times, which equals 2. I could also think about this with multiplication $1/2 \times 4$ is equal to 4/2 which is equal to 2.

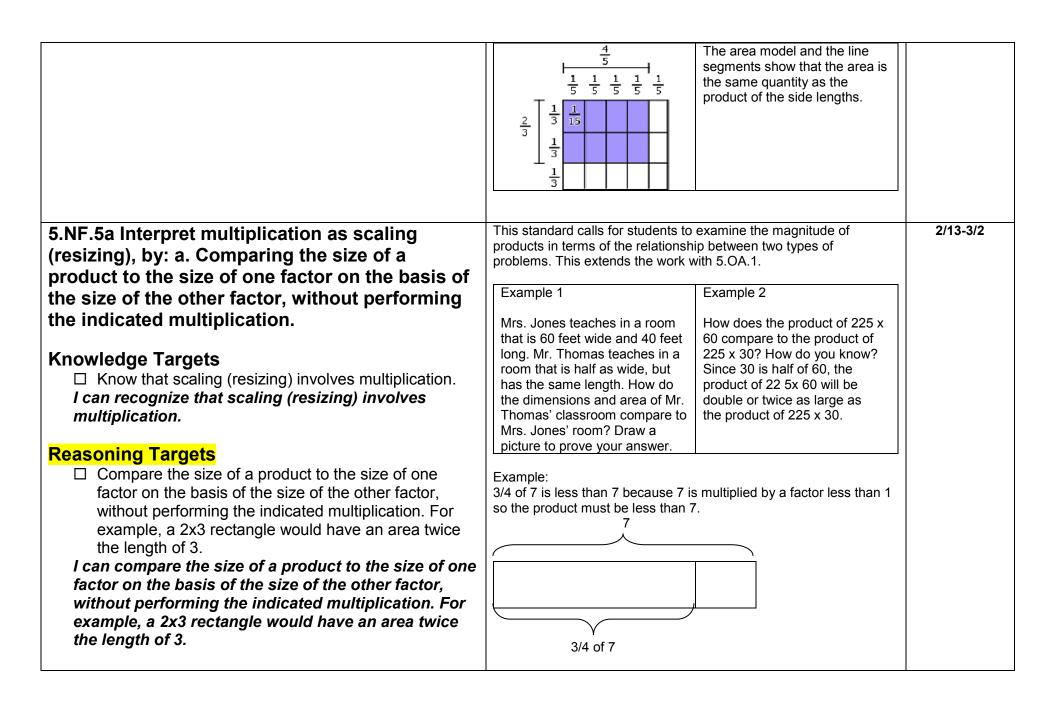


Example:

In solving the problem $2/3 \times 4/5$, students use an area model to visualize it as a 2 by 4 array of small rectangles each of which has side lengths 1/3 and 1/5. They reason that $1/3 \times 1/5 = 1/(3 \times 5)$ by counting squares in the entire rectangle, so the area of the shaded

area is
$$(2 \times 4) \times 1/(3 \times 5) = \frac{2 \times 4}{3 \times 5}$$
.

They can explain that the product is less than 4/5 because they are finding of 2/3 of 4/5. They can further estimate that the answer must be between 2/5 and 4/5 and because 2/3 of 4/5 is more than 1/2 of 4/5 and less than one group of 4/5.



5.NF.5b Interpret multiplication as scaling (resizing), by: b. Explaining why multiplying a given number by a fraction greater than 1 results in a product greater than the given number (recognizing multiplication by whole numbers greater than 1 as a familiar case); explaining why multiplying a given number by a fraction less than 1 results in a product smaller than the given number; and relating the principle of fraction equivalence $a/b = (n \times a)/(n \times b)$ to the effect of multiplying a/b by 1.

Knowledge Targets

☐ Know that multiplying whole numbers and fractions result in products greater than or less than one depending upon the factors.

I can know that multiplying whole numbers and fractions result in products greater than or less than one depending upon the factors.

Reasoning Targets

☐ Draw a conclusion multiplying a fraction greater than one will result in a product greater than the given number.

I can draw a conclusion multiplying a fraction greater than one will result in a product greater than the given number.

□ Draw a conclusion that when you multiply a fraction by one (which can be written as various fractions, ex 2/2, 3/3, etc.) the resulting fraction is equivalent.

I can draw a conclusion that when you multiply a fraction by one (which can be written as various fractions, ex 2/2, 3/3, etc.) the resulting fraction is equivalent.

☐ Draw a conclusion that when you multiply a fraction

This standard asks students to examine how numbers change when we multiply by fractions. Students should have ample opportunities to examine both cases in the standard: a) when multiplying by a fraction greater than 1, the number increases and b) when multiplying by a fraction less the one, the number decreases. This standard should be explored and discussed while students are working with 5.NF.4, and should not be taught in isolation.

Example:

Mrs. Bennett is planting two flower beds. The first flower bed is 5 meters long and 6/5 meters wide. The second flower bed is 5 meters long and 5/6 meters wide. How do the areas of these two flower beds compare? Is the value of the area larger or smaller than 5 square meters? Draw pictures to prove your answer.

Example:

2 2/3 x 8 maybe more than 8 because 2 groups of 8 is 16 and 2 2/3 is almost 3 groups of 8. So the answer must be close to but less than 24.

 $\frac{3}{4} = \frac{5 \times 3}{5 \times 4}$ because multiplying $\frac{3}{4}$ by $\frac{5}{5}$ is the same as multiplying by 1.

2/13-3/2

by a fraction, the product will be smaller than the given number. I can draw a conclusion that when you multiply a fraction by a fraction, the product will be smaller than the given number.		
5.NF.6 Solve real world problems involving multiplication of fractions and mixed numbers, e.g., by using visual fraction models or equations to represent the problem.	This standard builds on all of the work done in this cluster. Students should be given ample opportunities to use various strategies to solve word problems involving the multiplication of a fraction by a mixed number. This standard could include fraction by a fraction, fraction by a mixed number or mixed number by a mixed number.	2/13-3/2
 Knowledge Targets □ Represent word problems involving multiplication of fractions and mixed numbers (e.g., by using visual fraction models or equations to represent the problem.) I can work word problems involving multiplication of fractions and mixed numbers. Reasoning Targets □ Solve real world problems involving multiplication of fractions and mixed numbers. I can solve real world problems with multiplication of fractions and mixed numbers. 	Example: There are 2 1/2 bus loads of students standing in the parking lot. The students are getting ready to go on a field trip. 2/5 of the students on each bus are girls. How many busses would it take to carry <i>only</i> the girls? Student 1 I drew 3 grids and 1 grid represents 1 bus. I cut the third grid in half and I marked out the right half of the third grid, leaving 2 1/2 grids. I then cut each grid into fifths, and shaded two-fifths of each grid to represent the number of girls. When I added up the shaded pieces, 2/5 of the 1st and 2nd bus were both shaded, and 1/5 of the last bus was shaded. 2/5 + 2/5 + 1/5 = 5/5 = 1 whole bus Student 2 2 1/2 x 2/5 = I split the 2 1/2 into 2 and 1/2. 2 x 2/5 = 4/5 1/2 x 2/5 = 2/10. I then added 4/5 and 2/10. That equals 1 whole bus load.	

Example:

Evan bought 6 roses for his mother. 2/3 of them were red. How many red roses were there? Using visual, a student divides the 6 roses into 3 groups and counts how many are in 2 of the 3 groups.

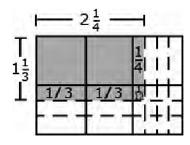


A student can use an equation to solve. $2/3 \times 6 = 12/3 = 4 \text{ red roses}$

Example:

Mary and Joe determined that the dimensions of their school flag needed to be 1 1/3 ft. by 2 1/4 ft. What will be the area of the school flag?

A student can draw an array to find this product and can also use his or her understanding of decomposing numbers to explain the multiplication. Thinking ahead a student may decide to multiply by 1 1/3 instead of 2 1/4.



The explanation may include the following:

First I am going to multiply 2 1/4 by 1 and then by 1/3.

When I multiply 2 1/4 by 1, it equals 2 1/4.

Now I have to multiply by 2 1/4 by 1/3.

1/3 times 2 is 2/3

1/3 times 1/4 is 1/12.

So the answer is 2 1/4 + 2/3 + 1/12 or 2 $3/12 + 8/12 + \frac{1}{2} = 2 \cdot \frac{12}{12} = 3$

5.NF.7a Apply and extend previous understandings of division to divide unit fractions by whole numbers and whole numbers by unit fractions. 1

1Students able to multiply fractions in general can develop strategies to divide fractions in general, by reasoning about the relationship between multiplication and division. But division of a fraction by a fraction is not a requirement at this grade.

a. Interpret division of a unit fraction by a non-zero whole number, and compute such quotients. For example, create a story context for (1/3) divided by 4, and use a visual fraction model to show the quotient. Use relationships between multiplication and division to explain that (1/3) ÷ 4 = 1/12 because (1/12) x 4 = 1/3.

Knowledge Targets

☐ Know the relationship between multiplication and division.

I can tell the relationship between multiplication and division.

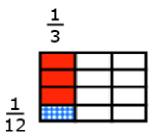
Reasoning Targets

☐ Interpret division of a unit fraction by a whole number and justify your answer using the relationship between multiplication and division, and by creating story problems, using visual models, and relationship to multiplication, etc.

I can multiply fractions to develop strategies to divide fractions by using the relationship between multiplication and division. **5.NF.7** is the first time that students are dividing with fractions. In fourth grade students divided whole numbers, and multiplied a whole number by a fraction. The concept *unit fraction* is a fraction that has a one in the denominator. For example, the fraction 3/5 is 3 copies of the unit fraction 1/5. $1/5 + 1/5 + 1/5 = 3/5 = 1/5 \times 3$ or $3 \times 1/5$

Example:

Knowing the number of groups/shares and finding how many/much in each group/share Four students sitting at a table were given 1/3 of a pan of brownies to share. How much of a pan will each student get if they share the pan of brownies equally? The diagram shows the 1/3 pan divided into 4 equal shares with each share equaling 1/12 of the pan.

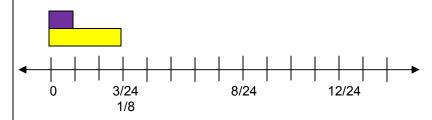


This standard asks students to work with story contexts where a unit fraction is divided by a non-zero whole number. Students should use various fraction models and reasoning about fractions.

Example:

You have 1/8 of a bag of pens and you need to share them among 3 people. How much of the bag does each person get?

Student 1 Expression 1/8 ÷ 3



Student 2

I drew a rectangle and divided it into 8 columns to represent my 1/8. I shaded the first column. I then needed to divide the shaded region ☐ Interpret division of a whole number by a unit fraction into 3 parts to represent sharing among 3 people. I shaded oneand justify your answer using the relationship third of the first column even darker. The dark shade is 1/24 of the between multiplication and division, and by gird or 1/24 of the bag of pens. representing the quotient with a visual fraction model. I can create and model a story problem in order to 1/8 1/8 1/8 1/8 1/8 1/8 1/8 1/3 show division of fractions. 1/3 ☐ Solve real world problems involving division of unit 1/3 fractions by whole numbers other than 0 and division of whole numbers by unit fractions using strategies Student 3 such as visual fractions models and equations. 1/8 of a bag of pens divided by 3 people. I know that my answer will be less than 1/8 since I'm sharing 1/8 into 3 groups. I multiplied 8 by I can solve real world problems with division of 3 and got 24, so my answer is 1/24 of the bag of pens. I know that fractions by whole numbers. my answer is correct because $(1/24) \times 3 = 3/24$ which equals 1/8. 5.NF.7b Apply and extend previous This standard calls for students to create story contexts and visual fraction models for division situations where a whole number is understandings of division to divide unit being divided by a unit fraction. fractions by whole numbers and whole numbers Example: by unit fractions. 1 Create a story context for 5 ÷ 1/6. Find your answer and then draw a 1Students able to multiply fractions in general picture to prove your answer and use multiplication to reason about whether your answer makes sense. How many 1/6 are there in 5? can develop strategies to divide fractions in general, by reasoning about the relationship Student between multiplication and division. But The bowl holds 5 Liters of water. If we use a scoop that holds 1/6 of a Liter, how many scoops will we need in order to fill the entire bowl? division of a fraction by a fraction is not a I created 5 boxes. Each box represents 1 Liter of water. I then requirement at this grade. divided each box into sixths to represent the size of the scoop. My b. Interpret division of a whole number by a answer is the number of small boxes, which is 30. That makes sense since $6 \times 5 = 30$. unit fraction, and compute such quotients. For example, create a story context for $4 \div (1/5)$, and use a visual fraction model to show the quotient. Use the relationship between multiplication and division to explain that $4 \div (1/5) = 20$ 1 = 1/6 + 1/6 + 1/6 + 1/6 + 1/6 a whole has 6/6 so five wholes would be because $20 \times (1/5) = 4$. 6/6 + 6/6 + 6/6 + 6/6 + 6/6 = 30/6

5.NF.7c Apply and extend previous understandings of division to divide unit fractions by whole numbers and whole numbers by unit fractions. 1 1Students able to multiply fractions in general can develop strategies to divide fractions in general, by reasoning about the relationship between multiplication and division. But division of a fraction by a fraction is not a requirement at this grade. c. Solve real world problems involving division of unit fractions by non-zero whole numbers and division of whole numbers by unit fractions, e.g., by using visual fraction models and equations to represent the problem. For example, how much chocolate will each person get if 3 people share 1/2 lb. of chocolate equally? How many 1/3 cup servings are in 2 cups of raisins?	This standard extends students' work from other standards in 5.NF.7. Student should continue to use visual fraction models and reasoning to solve these real-world problems. Example: How many 1/3-cup servings are in 2 cups of raisins? Student I know that there are three 1/3 cup servings in 1 cup of raisins. Therefore, there are 6 servings in 2 cups of raisins. I can also show this since 2 divided by 1/3 = 2 x 3 = 6 servings of raisins. Example: Knowing how many in each group/share and finding how many groups/shares Angelo has 4 lbs of peanuts. He wants to give each of his friends 1/5 lb. How many friends can receive 1/5 lb of peanuts? A diagram for 4 ÷ 1/5 is shown below. Students explain that since there are five fifths in one whole, there must be 20 fifths in 4 lbs. 1 lb. of peanuts 1 lb. of peanuts	
5.MD.2 Make a line <u>plot to display a data set of</u> <u>measurements in</u> fractions of a unit (1/2, 1/4, 1/8). Use operations of fractions for this grade	This standard provides a context for students to work with fractions by measuring objects to one-eighth of a unit. This includes length, mass, and liquid volume. Students are making a line plot of this data and then adding and subtracting fractions based on data in the line plot.	3/11-3/16
		Page 40 of 56

to solve problems involving information presented in line plots. For example, given different measurements of liquid in identical beakers, find the amount of liquid each beaker would contain if the total amount in all the beakers were redistributed equally.

Knowledge Targets

☐ Identify benchmark fractions (1/2, 1/4, 1/8). *I can identify benchmark fractions (1/2, 1/4, 1/8).*

☐ Make a line plot to display a data set of measurements in fractions of a unit (1/2, 1/4, 1/8).

I can Make a line plot to display a data set of measurements in fractions of a unit (1/2, 1/4, 1/8).

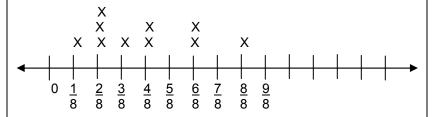
Reasoning Targets

☐ Solve problems involving information presented in line plots which use fractions of a unit (1/2, 1/4, 1/8) by adding, subtracting, multiplying, and dividing fractions.

I can solve problems using line plots with fractional units by adding, subtracting, multiplying, and dividing.

Example:

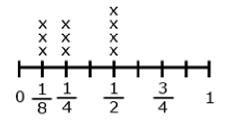
Students measured objects in their desk to the nearest 1/2, 1/4, or 1/8 of an inch then displayed data collected on a line plot. How many object measured 1/4? 1/2? .? If you put all the objects together end to end what would be the total length of **all** the objects?



Example:

Ten beakers, measured in liters, are filled with a liquid.

Liquid in Beakers



Amount of Liquid (in Liters)

The line plot above shows the amount of liquid in liters in 10 beakers. If the liquid is redistributed equally, how much liquid would each beaker have? (This amount is the mean.)

Students apply their understanding of operations with fractions. They use either addition and/or multiplication to determine the total number of liters in the beakers. Then the sum of the liters is shared evenly among the ten beakers.

5.MD.1 Convert among different-sized standard measurement units within a given measurement system (e.g., convert 5 cm to 0.05 m), and use

This standard calls for students to convert measurements within the same system of measurement in the context of multi-step, real-world problems. Both customary and standard measurement systems are included; students worked with both metric and customary units of length in second grade. In third grade, students work with metric

3/19-4/13

these conversions in solving multi-step, real world problems.	units of mass and liquid volume. In fourth grade, students work with both systems and begin conversions within systems in length, mass and volume.	
 Knowledge Targets ☐ Recognize units of measurement within the same system. I can recognize (group) units of measurement in the customary system. ☐ Divide and multiply to change units. I can recognize (group) units of measurement in the metric system. 	Students should explore how the base-ten system supports conversions within the metric system. Example: 100 cm = 1 meter.	
Reasoning Targets ☐ Convert units of measurement within the same system. I can convert units of measurement within the customary system. I can convert units of measurement within the metric system. ☐ Solve multi-step, real world problems that involve converting units. I can solve multi-step, real world problems that involve converting units.		
5.NF.4b Apply and extend previous understandings of multiplication to multiply a fraction or whole number by a fraction. b. Find the area of a rectangle with fractional side lengths by tiling it with unit squares of the appropriate unit fraction side lengths, and show that the area is the same as would be found by multiplying the side lengths. Multiply fractional side lengths to find areas of rectangles, and		4/16-4/27

represent fraction products as rectangular areas.	
 Knowledge Targets □ Find area of a rectangle with fractional side lengths using different strategies. (e.g., tiling with unit squares of the appropriate unit fraction side lengths, multiplying side lengths). I can find the area of a rectangle with fractional sides by tiling. I can find the area of a rectangle with fractional sides by multiplying side lengths. 	
Reasoning Targets □ Represent fraction products as rectangular areas. I can multiply fractions and show the product as a rectangular area.	
 Justify multiplying fractional side lengths to find the area is the same as tiling a rectangle with unit squares of the appropriate unit fraction side lengths. I can prove that tiling and multiplying fractional side lengths are the same. 	
Performance Skills Targets ☐ Model the area of rectangles with fractional side lengths with unit squares to show the area of rectangles. ☐ I can model the area of rectangles with fractional side lengths with unit squares to show the area of rectangles.	

5.MD.3ab Recognize volume as an attribute of solid figures and understands concepts of volume measurement. a. A cube with side length 1 unit, called a "unit cube," is said to have "one cubic unit" of volume, and can be used to measure volume. b. A solid figure which can be packed without gaps or overlaps using n unit cubes is said to have a volume of n cubic units. Knowledge Targets □ Recognize that volume is the measurement of the space inside a solid three-dimensional figure. I can recognize that volume is the measurement of the space inside a solid three-dimensional figure. □ Recognize a unit cube has 1 cubic unit of volume and is used to measure volume of three-dimensional shapes. I can recognize a unit cube has 1 cubic unit of volume and is used to measure volume of three-dimensional shapes. □ Recognize any solid figure packed without gaps or overlaps and filled with (n) "unit cubes" indicates the total cubic units or volume. I can recognize any solid figure packed without gaps or overlaps and filled with (n) "unit cubes" indicates the total cubic units or volume.	5. MD.3, 5.MD.4, and 5. MD.5 These standards represent the first time that students begin exploring the concept of volume. In third grade, students begin working with area and covering spaces. The concept of volume should be extended from area with the idea that students are covering an area (the bottom of cube) with a layer of unit cubes and then adding layers of unit cubes on top of bottom layer (see picture below). Students should have ample experiences with concrete manipulatives before moving to pictorial representations. Students' prior experiences with volume were restricted to liquid volume. As students develop their understanding volume they understand that a 1-unit by 1-unit by 1-unit cube is the standard unit for measuring volume. This cube has a length of 1 unit, a width of 1 unit and a height of 1 unit and is called a cubic unit. This cubic unit is written with an exponent of 3 (e.g., in3, m3). Students connect this notation to their understanding of powers of 10 in our place value system. Models of cubic inches, centimeters, cubic feet, etc are helpful in developing an image of a cubic unit. Students estimate how many cubic yards would be needed to fill the classroom or how many cubic centimeters would be needed to fill a pencil box. (3 x 2) represented by first layer (3 x 2) x 5 represented by number of 3 x 2 layers. (3 x 2) + (3 x 2) = 6 + 6 + 6 + 6 + 6 + 6 = 30 6 representing the size/area of one layer	4/16-4/27
5.MD.4 Measure volumes by counting unit cubes, using cubic cm, cubic in., cubic ft., and improvised units.		4/16-4/27
Knowledge Targets☐ Measure volume by counting unit cubes, cubic cm, cubic in., cubic ft., and improvised units.		

I can measure volume by counting unit cubes cm ³ , in ³ , ft ³ .	
5.MD.5a Relate volume to the operations of multiplication and addition and solve real world and mathematical problems involving volume. a. Find the volume of a right rectangular prism with whole-number side lengths by packing it with unit cubes, and show that the volume is the same as would be found by multiplying the edge lengths, equivalently by multiplying the height by the area of the base. Represent threefold whole-number procedures as volumes, e.g., to represent the associative property of multiplication.	 5. MD.5a & b These standards involve finding the volume of right rectangular prisms (see picture above). Students should have experiences to describe and reason about why the formula is true. Specifically, that they are covering the bottom of a right rectangular prism (length x width) with multiple layers (height). Therefore, the formula (length x width x height) is an extension of the formula for the area of a rectangle. 5.MD.5c This standard calls for students to extend their work with the area of composite figures into the context of volume. Students should be given concrete experiences of breaking apart (decomposing) 3-dimensional figures into right rectangular prisms in order to find the volume of the entire 3-dimensional figure.
 Knowledge Targets ☐ Identify a right rectangular prism. ☐ I can identify a right rectangular prism. ☐ Multiply the three dimensions in any order to calculate volume (Commutative and associative properties). I can multiply the three dimensions in any order to calculate volume. 	Students need multiple opportunities to measure volume by filling rectangular prisms with cubes and looking at the relationship between the total volume and the area of the base. They derive the volume formula (volume equals the area of the base times the height) and explore how this idea would apply to other prisms. Students use the associative property of multiplication and decomposition of numbers using factors to investigate rectangular prisms with a given number of cubic units.
Reasoning Targets ☐ Develop volume formula for a rectangle prism by comparing volume when filled with cubes to volume by multiplying the height by the area of the base, or when multiplying the edge lengths (L x W x H). I can describe a formula for finding the volume of a rectangular prism. Performance Skill Target ☐ Find the volume of a right rectangular prism with	Example: When given 24 cubes, students make as many rectangular prisms as possible with a volume of 24 cubic units. Students build the prisms and record possible dimensions. Length Width Height 1 2 12 2 2 6 4 2 3 8 3 1

whole number side lengths by packing it with unit cubes. I can find the volume of a rectangular prism by packing it with unit cubes.	Example: Students determine the volume of concrete needed to build the steps in the diagram below. A homeowner is building a swimming pool and needs to calculate the volume of water needed to fill the pool. The design of the pool is shown in the illustration below.	
5.MD.5b Relate volume to the operations of multiplication and addition and solve real world and mathematical problems involving volume. b. Apply the formulas V=I x w x h and V=B x h for rectangular prisms to find volumes of right rectangular prisms with whole-number lengths in the context of solving real world and mathematical problems.		4/16-4/27
 Knowledge Targets ☐ Know that "B" is the area of the base. I can show that "B" is the area of the base. Reasoning Targets ☐ Apply the following formulas to right rectangular 		

prisms having whole number edge lengths in the context of real world mathematical problems: Volume = length x width x height Volume = area of base x height I can use the formula: volume = length x width x height to solve real world problems. I can use the formula: volume = area of base x height to solve real world problems.		
5.MD.5c Relate volume to the operations of multiplication and addition and solve real world and mathematical problems involving volume. c. Recognize volume as additive. Find volumes of solid figures composed of two non-overlapping right rectangular prisms by adding the volumes of the non-overlapping parts, applying this technique to solve real world problems.		4/16-4/27
Knowledge Targets ☐ Recognize volume as additive. I can add the find value.		
Reasoning Targets ☐ Solve real world problems by decomposing a solid figure into two non-overlapping right rectangular prisms and adding their volumes. I can solve real world problems by breaking down 3-D figures into separate rectangular prisms to find value.		
5.OA.3 Generate two numerical patterns using two given rules. Identify apparent relationships between corresponding terms. Form ordered	This standard refers to expressions. Expressions are a series of numbers and symbols $(+, -, x, \div)$ without an equals sign. Equations result when two expressions are set equal to each other $(2 + 3 = 4 + 1)$.	4/30

pairs consisting of corresponding terms for two patterns, and graph the ordered pairs on a coordinate plane. For example, given the rule "Add 3" and the starting number 0, and the given rule "Add 6" and the starting number 0, generate the terms in the resulting sequences, and observe that the terms in one sequence are twice the corresponding terms in the other sequence. Explain informally why this is so.

Knowledge Targets

☐ Generate two numerical patterns using two given rules.

I can find patterns for the x and y coordinates.

☐ Form ordered pairs consisting of corresponding terms for the two patterns.

I can use patterns to expand the ordered pairs.

☐ Graph generated ordered pairs on a coordinate plane.

I can graph ordered pairs on a coordinate plane.

Reasoning Targets

☐ Analyze and explain the relationships between corresponding terms in the two numerical patterns.

I can explain the pattern found between the x and y coordinates.

Example:

This standard extends the work from Fourth Grade, where students generate numerical patterns when they are given one rule. In Fifth Grade, students are given two rules and generate two numerical patterns. The graphs that are created should be line graphs to represent the pattern. This is a linear function which is why we get the straight lines. The Days are the independent variable, Fish are the dependent variables, and the constant rate is what the rule identifies in the table.

Example:

Make a chart (table) to represent the number of fish that Sam and Terri catch.

Days	Sam's Total Number of Fish	Terri's Total Number of Fish
0	0	0
1	2	4
2	4	8
3	6	12
4	8	16
5	10	20

Example:

Describe the pattern:

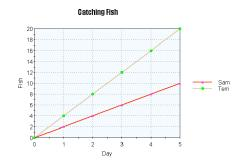
Since Terri catches 4 fish each day, and Sam catches 2 fish, the amount of Terri's fish is always greater. Terri's fish is also always twice as much as Sam's fish. Today, both Sam and Terri have no fish. They both go fishing each day. Sam catches 2 fish each day. Terri catches 4 fish each day. How many fish do they have after each of the five days? Make a graph of the number of fish.

Plot the points on a coordinate plane and make a line graph, and then interpret the graph.

Student:

My graph shows that Terri always has more fish than Sam. Terri's fish increases at a higher rate since she catches 4 fish every day. Sam only catches 2 fish every day, so his number of fish increases at a smaller rate than Terri. Important to note as well that the lines become increasingly further apart. Identify apparent relationships between corresponding terms. Additional relationships: The two

lines will never intersect; there will not be a day in which boys have the same total of fish, explain the relationship between the number of days that has passed and the number of fish a boy has (2n or 4n, n being the number of days).



Example:

Use the rule "add 3" to write a sequence of numbers. Starting with a 0, students write 0, 3, 6, 9, 12, . . .

Use the rule "add 6" to write a sequence of numbers. Starting with 0, students write 0, 6, 12, 18, 24, . . .

After comparing these two sequences, the students notice that each term in the second sequence is twice the

corresponding terms of the first sequence. One way they justify this is by describing the patterns of the terms.

Their justification may include some mathematical notation (See example below). A student may explain that

both sequences start with zero and to generate each term of the second sequence he/she added 6, which is twice as

much as was added to produce the terms in the first sequence.

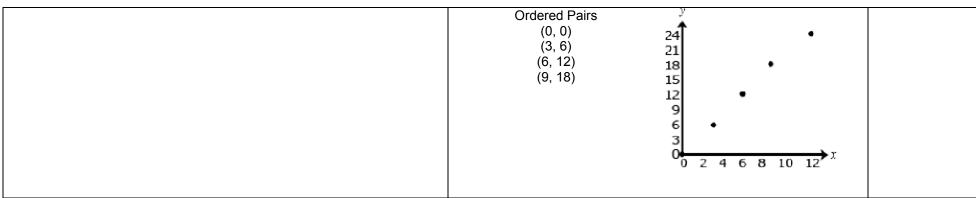
Students may also use the distributive property to describe the relationship between the two numerical patterns by reasoning that 6 + 6 + 6 = 2(3 + 3 + 3).

0, +3 3, +3 6, +3 9, +312, . . .

0, +6 6, +6 12, +618, +6 24, . . .

Once students can describe that the second sequence of numbers is twice the corresponding terms of the first

sequence, the terms can be written in ordered pairs and then graphed on a coordinate grid. They should recognize that each point on the graph represents two quantities in which the second quantity is twice the first quantity.



Some examples used in this document are from the Arizona Mathematics Education Department

Standards	Mathematical Practices
Students are expected to:	
5.MP.1. Make sense of problems and persevere in solving them.	Students solve problems by applying their understanding of operations with whole numbers, decimals, and fractions including mixed numbers. They solve problems related to volume and measurement conversions. Students seek the meaning of a problem and look for efficient ways to represent and solve it. They may check their thinking by asking themselves, "What is the most efficient way to solve the problem?", "Does this make sense?", and "Can I solve the problem in a different way?".
5.MP.2. Reason abstractly and quantitatively.	Fifth graders should recognize that a number represents a specific quantity. They connect quantities to written symbols and create a logical representation of the problem at hand, considering both the appropriate units involved and the meaning of quantities. They extend this understanding from whole numbers to their work with fractions and decimals. Students write simple expressions that record calculations with numbers and represent or round numbers using place value concepts.
5.MP.3. Construct viable arguments and critique the reasoning of others.	In fifth grade, students may construct arguments using concrete referents, such as objects, pictures, and drawings. They explain calculations based upon models and properties of operations and rules that generate patterns. They demonstrate and explain the relationship between volume and multiplication. They refine their mathematical communication skills as they participate in mathematical discussions involving questions like "How did you get that?" and "Why is that true?" They explain their thinking to others and respond to others' thinking.
5.MP.4. Model with mathematics.	Students experiment with representing problem situations in multiple ways including numbers, words (mathematical language), drawing pictures, using objects, making a chart, list, or graph, creating equations, etc. Students need opportunities to connect the different representations and explain the connections. They should be able to use all of these representations as needed. Fifth graders should evaluate their results in the context of the situation and whether the results make sense. They also evaluate the utility of models to determine which models are most useful and efficient to solve problems.
5.MP.5. Use appropriate tools strategically.	Fifth graders consider the available tools (including estimation) when solving a mathematical problem and decide when certain tools might be helpful. For instance, they may use unit cubes to fill a rectangular prism and then use a ruler to measure the dimensions. They use graph paper to accurately create graphs and solve problems or make predictions from real world data.
5.MP.6. Attend to precision.	Students continue to refine their mathematical communication skills by using clear and precise language in their discussions with others and in their own reasoning. Students use appropriate terminology when referring to expressions, fractions, geometric figures, and coordinate grids. They are careful about specifying units of measure and state the meaning of the symbols they choose. For instance, when figuring out the volume of a rectangular prism they record their answers in cubic units.
5.MP.7. Look for and make use of structure.	In fifth grade, students look closely to discover a pattern or structure. For instance, students use properties of operations as strategies to add, subtract, multiply and divide with whole numbers, fractions, and decimals. They examine numerical patterns and relate them to a rule or a graphical representation.
5.MP.8. Look for and express regularity in repeated reasoning.	Fifth graders use repeated reasoning to understand algorithms and make generalizations about patterns. Students connect place value and their prior work with operations to understand algorithms to fluently multiply multi-digit numbers and perform all operations with decimals to hundredths. Students explore operations with fractions with visual models and begin to formulate generalizations.

Math Accountable Talk

Teach students to use one of the following when discussing each other's math work.

l agree with	_ because		
l like the way	used	_ because as his/her reader, it help	s me
I disagree with	because	.	
I got a different answer thar	1	because	
I can add to	's thoughts	:	
got the same answer as _		but my strategy was different.	
I have a question for			
I don't understand why	gc	ot the answer of	_because

Glossary

Table 1 Common addition and subtraction situations¹

	Result Unknown	Change Unknown	Start Unknown
Add to	Add to Two bunnies sat on the grass. Three more bunnies hopped there. How many bunnies are on the grass now? 2 + 3 = ?		Some bunnies were sitting on the grass. Three more bunnies hopped there. Then there were five bunnies. How many bunnies were on the grass before? ? + 3 = 5
Take from Five apples were on the table. I ate two apples. How many apples are on the table now? $5-2=?$		Five apples were on the table. I ate some apples. Then there were three apples. How many apples did I eat? $5-?=3$	Some apples were on the table. I ate two apples. Then there were three apples. How many apples were on the table before? ? – 2 = 3
	Total Unknown	Addend Unknown	Both Addends Unknown ²
Three red apples and two green apples are on the table. How many apples are on the table? 3 + 2 = ?		Five apples are on the table. Three are red and the rest are green. How many apples are green? 3 + ? = 5, 5 – 3 = ?	Grandma has five flowers. How many can she put in her red vase and how many in her blue vase? $5 = 0 + 5$, $5 = 5 + 0$ $5 = 1 + 4$, $5 = 4 + 1$ $5 = 2 + 3$, $5 = 3 + 2$
	Difference Unknown	Bigger Unknown	Smaller Unknown
Compare ⁴	("How many more?" version) Lucy has two apples. Julie has five apples. How many more apples does Julie have than Lucy? ("How many fewer?" version): Lucy has two apples. Julie has five apples. How many fewer apples does Lucy have than Julie?	(Version with "more") Julie has three more apples than Lucy. Lucy has two apples. How many apples does Julie have? (Version with "fewer"): Lucy has 3 fewer apples than Julie. Lucy has two apples. How many apples does Julie have? 2 + 3 = ?, 3 + 2 = ?	(Version with "more"): Julie has three more apples than Lucy. Julie has five apples. How many apples does Lucy have? (Version with "fewer"): Lucy has 3 fewer apples than Julie. Julie has five apples. How many apples does Lucy have? 5 – 3 = ?, ? + 3 = 5

²These take apart situations can be used to show all the decompositions of a given number. The associated equations, which have the total on the left of the equal sign, help children understand that the sign does not always mean makes or results in but always does mean is the same number as.

³Either addend can be unknown, so there are three variations of these problem situations. Both Addends Unknown is a productive extension of this basic situation, especially for small numbers less than or equal to 10.

⁴For the Bigger Unknown or Smaller Unknown situations, one version directs the correct operation (the version using more for the bigger unknown and using less for the smaller unknown). The other versions are more difficult.

¹Adapted from Box 2-4 of Mathematics Learning in Early Childhood, National Research Council (2009, pp. 32, 33).

Table 2 Common multiplication and division situations¹

·	Unknown Product 3 x 6 = ?	Group Size Unknown ("How many in each group?" Division) 3 x ? = 18 and 18 ÷ 3 = ?	Number of Groups Unknown ("How many groups?" Division) ? x 6 = 18 and 18 ÷ 6 = ?
	There are 3 bags with 6 plums in each bag. How many plums are there in all?	If 18 plums are shared equally into 3 bags, then how many plums will be in each bag?	If 18 plums are to be packed 6 to a bag, then how many bags are needed?
Equal Groups	Measurement example. You need 3 lengths of string, each 6 inches long. How much string will you need altogether.	Measurement example. You have 18 inches of string, which you will cut into 3 equal pieces. How long will each piece of string be?	Measurement example. You have 18 inches of string which you will cut into pieces that are 6 inches long. How many pieces of string will you have?
Arrays ² Area ³	There are 3 rows of apples with 6 apples in each row. How man apples are there? Area example. What is the area of a 3	If 18 apples are arranged into 3 equal rows, how many apples will be in each row? Area example. A rectangle has an	If 18 apples are arranged into 3 equal rows of 6 apples, how many rows will there be? Area example. A rectangle has an
Alea	cm by 6 cm rectangle?	area 18 square centimeters. If one side is 3 cm long, how long is a side next to it?	area 18 square centimeters. If one side is 6 cm long, how long is a side next to it?
	A blue hat costs \$6. A red hat costs 3 times as much as the blue hat. How much does the red hat cost?	A red hat costs \$18 and that is 3 times as much as a blue hat costs. How much does the blue hat cost?	A red hat costs \$18 and a blue hat costs \$6. How many times as much does the red hat cost as the blue hat?
Compare	Measurement example. A rubber band is 6 cm long. How long will the rubber band be when it is stretched to be 3 times as long?	Measurement example. A rubber band is 18 cm long and that is 3 times as long as it was at first. How long was the rubber band at first?	Measurement example. A rubber band is 6 cm long at first. Now it is stretched to be 18 cm long. How many times as long is the rubber band now as it was at first?
General	a x b = ?	a x ? = p and p ÷ a = ?	? x b = p and p ÷ b = ?

²The language in the array examples shows the easiest form of array problems. A harder form is to use the terms rows and columns: The apples in the grocery window are in 3 rows and 6 columns. How many apples are in there? Both forms are valuable.

³Area involves arrays of squares that have been pushed together so that there are no gaps or overlaps, so array problems include these especially important measurement situations.

¹The first examples in each cell are examples of discrete things. These are easier for students and should be given before the measurement examples.

Table 3 The properties of operationHere *a*, *b* and *c* stand for arbitrary numbers in a given number system. The properties of operations apply to the rational number system, the real number system, and the complex number system.

Associative property of addition	(a + b) + c = a + (b + c)
Commutative property of addition	a + b = b + a
Additive identity property of 0	a + 0 = 0 + a = a
Associative property of multiplication	$(a \times b) \times c = a \times (b \times c)$
Commutative property of multiplication	a x b = b x a
Multiplicative identity property of 1	a x 1 = 1 x a = a
Distributive property of multiplication over addition	a x (b + c) = a x b + a x c

REFERENCES

Burns, M. (2000). About teaching mathematics. White Plains, NY: Math Solutions.

Fosnot, C., Dolk, M. (2001). *Young mathematicians at work: constructing number sense, addition, and subtraction.* Portsmouth, NH: Heinemann.

Richardson, K. (2002). Assessing math concepts: hiding assessment. Bellingham, WA: Math Perspectives.

Van de Walle, J., Lovin, L. (2006). *Teaching student-centered mathematics*. Boston: Pearson.